DENTAL SLEEP MEDICINE RX



4141 MacArthur Blvd. • Newport Beach, CA 92660 800-407-3326 • Fax 800-411-9722 • glidewell.com 1. Carefully package your case, including this Rx, and tape box securely closed.

2. To schedule shipping pickup, call us at 800-854-7256.

3. Please allow five working days in lab, except where noted.

4. Use this Rx for your next sleep appliance case.

Digitally scan model

*Glidewell Clinical Twinpak is valid for two appliances for the same case. †Silent Nite stops the snoring or return it within 90 days. EMA, dreamTAP, TAP 3 TL or flexTAP stops the snoring or return it within 60 days.

Dr. Name	Acct. #			ENCLOSED WITH CASE	
Phone #					
Address	City/State/ZIP			Other:	
Patient ID/Name	First	Last			nd lower impressions or h bite registration required
₽ _x	Stops snoring or your money back [†]	* G J N F 5 6 *	PLEASE COMPLETE THIS SECTION		
				One Appliance	Glidewell Clinical Twinpak One for Home, One for Travel
			NEW! Silent Nite 3D Digital impressions only Only 3 working days in lab		
			Silent Nite (PDAC-approved for Medicare: E0486) Only 3 working days in lab		
			Silent Nite with Glidewell Hinge (PDAC-approved for Medicare: E0486)		
			EMA		
			flexTAP (PDAC-approved for Medicare: E0486)		
			dreamTAP (PDAC-approved for Medicare: E0486)		
Signature			TAP 3 TL (PDAC-approved for Medicare: E0486)		
	Date		Scan & Save Service	S	

Submission of this Rx constitutes agreement with limited warranty terms and conditions. See reverse for details.

TERMS AND WARRANTY INFORMATION

We honor VISA, MASTERCARD, AMEX and DISCOVER.

TERMS: Cost of collection of any account will be paid by the customer. All accounts are payable within 30 days of statement date. **Accounts not paid within the stated terms will be subject to COD status and a late charge of 2 percent of the unpaid balance.** Prices subject to change without notice. Rx must be enclosed with original case submission.

NO-FAULT REMAKE POLICY: Glidewell is pleased to process all remakes or adjustments at no additional charge if requested within the warranty period and accompanied by the return of the original appliance.

LIMITED WARRANTY/LIMITATION OF LIABILITY. For warranty terms and conditions and limitation of liability, visit glidewell.com/policies-and-warranties.



Silent Nite 3D
dreamTAP

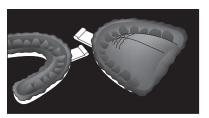
• TAP 3 TL

• EMA

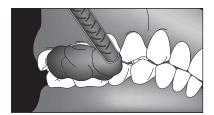


Silent Nite
Silent Nite with Glidewell Hinge
flexTAP

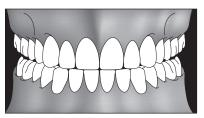
BITE REGISTRATION GUIDE FOR SLEEP APPLIANCES



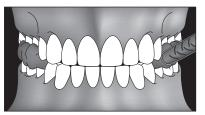
STEP 1: Take full-arch impressions of the maxilla and the mandible using VPS impression material.



STEP 3: With the patient in this protrusive position, inject bite registration material into the posterior opening of both quadrants.



STEP 2: Instruct the patient to move teeth into a comfortable protrusive position. If a protrusion gauge is not available, an edge-to-edge position is recommended.



STEP 4: Allow the material to fully set. Send the full-arch impressions, bite registration and a completed Rx to the lab for fabrication of the appliance.

All rush cases must be prescheduled by calling 800-944-7874 before the case is shipped. Time of pickup and delivery may affect turnaround time.



All Restorations Made in the USA