Christina Do, DDS Costa Mesa, CA glidewell.io user since 2018 Michael Gerlach, DDS Conroe, TX glidewell.io user since 2019 Steven Bui, DDS Westminster, CA glidewell.io user since 2020 Damanjeet Singh, DDS West Palm Beach, FL glidewell.io user since 2019









SAME-VISIT RESTORATIONS FOR EVERY DENTIST

FEATURING BRUXZIR® NOW ZIRCONIA







SAME-VISIT BRUXZIR® CROWNS ARE NOW A REALITY



With glidewell.io[™], you can quickly design and mill crowns from the most clinically proven zirconia in dentistry.

The glidewell.io[™] In-Office Solution is the only way to mill BruxZir® crowns right in your practice — in fewer steps and less time than other systems. Two out of three patients would change dentists for same-visit crowns.¹ Set your practice apart with single-appointment, lab-quality restorations, with manufacturer-direct support from the largest dental laboratory in the world.

glidewell.io is available at half the price of competitor systems — and offers twice the output — giving your practice an edge in same-visit dentistry.

BruxZir® NOW

The zirconia you trust, ready to deliver straight from the mill — just cement and move on.

Mills in under 40 minutes. \$35 per crown.*

glidewell.io is the fastest-growing chairside CAD/CAM system. Hear your peers share why.



BruxZir® NOW Zirconia Crowns

Boost your productivity with the only in-office zirconia that lets you skip the oven wait.

CrownAl[™] One-Click Design

Let the software do the work — Al-powered designs mean you don't have to be a tech.

ONE APPOINTMENT. FOUR SIMPLE STEPS.

Your Laboratory Partner Is Now Chairside

The glidewell.io[™] In-Office Solution encompasses the flexibility, simplicity and efficiency clinicians look for when considering a CAD/CAM system. The No Oven Wait (NOW) materials exclusive to glidewell.io are all ready to place straight out of the mill, skipping the oven time required for other in-office solutions.

1. SCAN



The glidewell.io process begins with a digital impression taken with the intraoral scanner of your choice.



Next, you simply confirm the auto-generated crown design created by proprietary AI technology.

3. MILL



Once you've approved your design and loaded the block, milling begins.

4. DELIVER

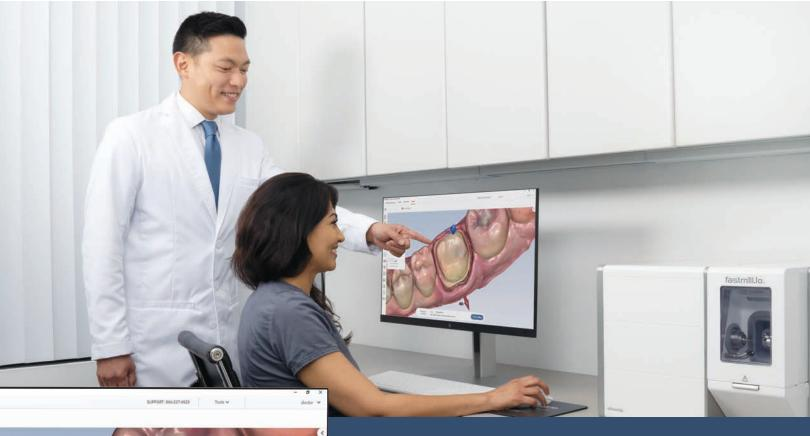


You're set for delivery, all in under one hour!

Real-Time, Direct Support from Glidewell

With glidewell.io, you get one-call resolution from an expert technical support team that can help you with your restoration design and remote into your system to make adjustments. Our technicians are available via text, chat, email or phone.

FAST, ACCURATE RESULTS POWERED BY AI





fastdesign.io[™] at a Glance

The fastdesign.io™ Software and Design Station provides you with ready-to-use designs autogenerated by Glidewell's CrownAl™ technology. All you have to do is complete your margins and approve the design.

- Computer-assisted margin marking based on intraoral scan
- · Highly accurate, individualized designs
- Ready to mill in less than 5 minutes



Watch Demo Video



The designs that come back from the software are very precise and don't need much, if any, adjustment. It's all very straightforward and fast.

- Michael Buck, DDS | Creston, IA





The Superiority of CrownAI™

Glidewell's CrownAl™ uses exclusive artificial intelligence (Al) and machine-learning algorithms to ensure the highest accuracy. Pulling data from Glidewell's extensive database of past cases, the software automatically combines that information with the case at hand and provides you with a 3D design ready for your approval. No more designing from scratch; no more inaccurate library teeth.



margin marked



Al design

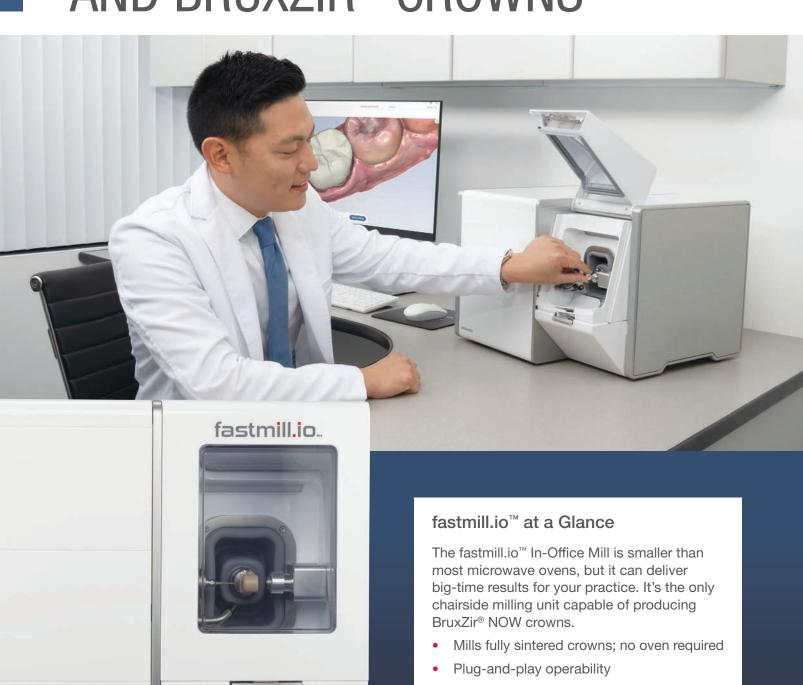


milling preview



Al does the work — so you can spend your time with your patients.

SMALL FOOTPRINT, BIG VALUE AND BRUXZIR® CROWNS



Manufactured in the USA by Glidewell



Watch Demo Video



glidewell.io is the simplest, most well-thought-out CAD/CAM system yet great for practices large and small.

- Brian Wilkes, DDS | Chalfont, PA





Fast and Efficient Dentistry

The power behind the fastmill.io eliminates the need for an oven wait, reducing appointment times and increasing your productivity. While the crown is milling for one patient, you have the flexibility to move on to your next patient, allowing for a more efficient workflow. Just leave the mill running and go about the rest of your routine.

In under 40 minutes, your BruxZir crown will be milled and ready for delivery when you return to the other patient.






CHAIR 1

- 1. Prep: Doctor
- 2. Scan: Assistant
- 3. Design: Assistant
- 4. Mill: 40 Minutes > 1. Prep: Doctor
- 5. Polish: Assistant
- 6. Delivery: Doctor


BruxZir NOW crowns ready to deliver in under 45 minutes

- CHAIR 2
- 2. Scan: Assistant
- 3. Design: Assistant
- 4. Mill: 40 Minutes
- 5. Polish: Assistant
- 6. Delivery: Doctor

Things That Are Bigger Than the fastmill.io



microwave



laser printer



every other mill on the market

THE ZIRCONIA YOU TRUST. READY TO DELIVER.



- Also available in BruxZir Esthetic formulation for anterior cases
- Ideal for posterior crowns demanding maximum strength



A lot of dentists say, 'I'm not going to bother with chairside milling if I can't do BruxZir restorations.' Well, with glidewell.io, you can have it both ways.

- Scott Barton, DDS | San Antonio, TX





Save Time and Increase Productivity with BruxZir NOW

BruxZir NOW Zirconia gives you unrivaled strength while reducing the steps required to mill same-visit crowns. Unlike other in-office zirconias, BruxZir NOW can be delivered straight from the mill, saving you valuable time.

BRUXZIR® NOW ZIRCONIA CHAIRSIDE WORKFLOW

STEP	01 STE	EP 02	STEP 03	STEP 04
SCAN	DE	ESIGN	MILL	FINISH/ POLISH



Comparable in-office materials are not fully sintered, which means they must be baked after milling, requiring the doctor to interrupt their workflow multiple times for post-processing steps. Instead, with the NOW materials exclusive to glidewell.io, you can just let the mill do its job and simply come back when the crown is ready to deliver — no oven wait required.

CHAIRSIDE WORKFLOW FOR OTHER IN-OFFICE ZIRCONIAS

STEP 01	STEP 02	STEP 03	STEP 04	STEP 05	STEP 06	STEP 07	STEP 08	STEP 09	STEP 10	FINISHED
SCAN	DESIGN	PREPARE MILL	DRY MILL	PREPARE FOR SINTER	SINTER	COOL	GLAZE	SINTER	COOL	Q

BruxZir® NOW

BEFORE



Failed restorations due to recurrent caries were replaced with high-strength BruxZir® NOW crowns that will last long into the future.

BruxZir esthetic NOW





New BruxZir Esthetic NOW restorations replaced these failed PFM crowns and brought lifelike esthetics back to the patient's smile.

IDEAL RESTORATIVE MATERIALS FOR EVERY INDICATION



Material Comparison Chart

		BruxZir [®] NOW	BruxZir [®] Esthetic NOW	CAMouflage [®] NOW	BioTemps [®] NOW	Obsidian® Milling Blocks
	erial nposition	Solid zirconia	Solid zirconia	Ceramic-filled nanohybrid resin composite	PMMA — Poly(methyl methacrylate)	Monolithic lithium silicate ceramic
Milli	ing Time	< 40 minutes	< 45 minutes	< 10 minutes	< 10 minutes	< 20 minutes
Ove	n Needed					0
	Anterior		•	•	•	•
	Posterior	Ø		•	•	•
Ideal Uses	Inlay/Onlay			•		•
Ideal	Veneers			•		•
	Bridges	Coming soon!			Ø	
	Temporary Solution				•	



With glidewell.io[™], we're providing patients with the best materials — all with the convenience of single-visit dentistry.

- Eric Seidel, DMD | Gettysburg, PA

"



BioTemps® NOW

BEFORE



BioTemps® NOW provisional restorations served as well-fitting temporaries for #12-15 while the patient awaited final treatment.

BioTemps® NOW BRIDGE BLOCK





This BioTemps NOW bridge was milled in-office and functioned well as a temporary solution while protecting the patient's teeth during healing.

CAMouflage® NOW





CAMouflage NOW overlays on teeth #30-31 remedied the failing composite restorations on those teeth.

Obsidian® MILLING BLOCKS





Single-visit Obsidian crowns on teeth #7-8 replaced failing PFMs, and single-visit Obsidian veneers improved the symmetry on #9-10.

OPTIMIZE YOUR SCANS. STREAMLINE YOUR WORKFLOW.



AN EASY ENTRY POINT — WHATEVER YOUR SCANNER

glidewell.io is a perfect way to begin milling in-office restorations.

Plus, it integrates easily with our intraoral scanner.

- Susan McMahon, DMD | Pittsburgh, PA







CEREC® Primescan



3shape[▶] TRIOS







MEDIT i700



3M True Definition

Open System at a Glance


With the glidewell.io™ In-Office Solution, you can practice same-visit dentistry your way. While glidewell.io integrates seamlessly with the iTero Element® line, it also works with every popular scanner on the market today. So if you already own an intraoral scanner, or prefer a different brand, we can help you link it with your glidewell.io system and achieve an efficient workflow.

Using a CEREC mill? 1 out of 5 glidewell.io customers are CEREC trade-ins.

Enjoy effortless connectivity with:

- CEREC® Primescan
- 3Shape TRIOS®
- Carestream[™] CS 3600
- Medit i700
- 3M[™] True Definition
- and many more!

QUESTIONS? HEAR WHAT USERS HAVE TO SAY



What if I need help with one of my glidewell.io[™] cases?

"We can always reach out to Glidewell support for help if needed. The support team is easy to access, too. A member of our staff just makes a quick phone call and the Glidewell tech can jump right into our system and adjust a couple of things in our design. Then we can load up a block and start milling just a few minutes later."

- Thomas Rolfes, DDS Costa Mesa, CA

How can my team and I learn to master our glidewell.io system?

"Glidewell never stops. When I first purchased glidewell.io, they gave us onsite training and resources for how to get started. Since then, they've never stopped giving me things that make my dentistry better and more exciting."

- Thomas Fuchs, DMD | Louisville, KY





Would investing in glidewell.io be a wise financial move for my practice?

"glidewell.io has boosted production at our office so much that we've purchased two additional mills to keep up with the demand for same-visit crowns. Each mill has added approximately \$1,000 in revenue to our practice per day. Investing in glidewell.io is the best financial decision we've ever made."

- Joshua Prentice, DDS | Bend, OR



Calculate Your ROI

After just four months of ownership, offices using glidewell.io report a 65% or more decrease in monthly lab-related expenses.* Scan the code to calculate your ROI or visit www.glidewell.io/roi-calculator.

WORLD-CLASS SUPPORT FROM RESTORATIVE EXPERTS

Direct Support from Glidewell

Unlike systems sold by a distributor, glidewell.io puts your dental lab chairside, so you get maximum value from your investment.

- Hands-on installation and one-on-one training in your practice on Day One
- Immediate access to glidewell.io support through text, chat, email or phone
- Real-time remote design assistance from skilled support technicians





Continuing Education

If you're ready for a deeper understanding of restoration design and more complex cases, glidewell.io provides learning opportunities to guide the way.

- Live, hands-on advanced training courses
- Clinician-led monthly webinars
- FREE on-demand educational articles and videos

DON'T GET LEFT BEHIND

A BruxZir®
NOW crown is milled every

A BruxZir®
Minutes by a dentist somewhere near you

Percy Torkornoo, DDS | Fairborn, OH glidewell.io user since 2019



Lovedeep Randhawa, DMD | Surrey, British Columbia glidewell.io user since 2019



Davis Gardner, DDS | Chesterfield, VA glidewell.io user since 2018



Ready to learn more about what glidewell.io can add to your practice?

Let's talk! Scan the code and provide your information and we'll be in touch soon.



www.glidewell.io | 844-949-7184